PZU GROUP | Factsheet 3Q 2021





#1

largest insurance and banking group in CEE



PLN 396 bn

assets



40 thousand

employees



22 millio

clients in five countries



100

most recognizable brand in Poland



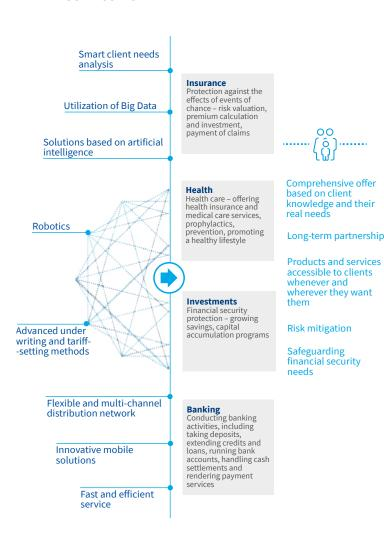
STRONG BALANCE SHEET

Solvency II ratio above average for insurance groups in Europe

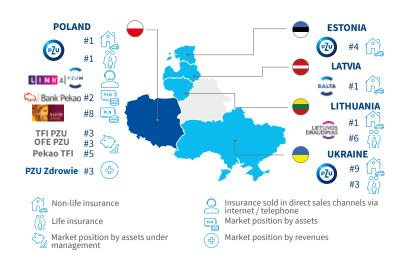
The PZU Group is the largest financial group in Poland and Central and Eastern Europe. PZU heads up the group with its traditions dating back to 1803. PZU's stock are listed on the Warsaw Stock Exchange (WSE) being part of the WIG20 index and WIG ESG (sustainability) index. PZU is one of the most highly valued companies and heavily traded stocks on the Polish stock exchange. At the end of September 2021, PZU's market capitalization amounted to PLN 31.5 billion. The State Treasury with a 34.19% equity stake is PZU's largest shareholder.

The PZU Group companies are active in life, non-life and health insurance as well as in investment, pension, health care and banking products. Moreover, they render assistance services to retail clients and businesses through strategic partnerships. The PZU Group business model integrates all operating areas with the client at the focal point. This makes it possible to deliver products and services that are well-matched to client needs at the appropriate time and place and respond to other client needs on a comprehensive basis. High potential, over 200 years of trust, experience, efficiency and innovation create value for the PZU Group's customers.

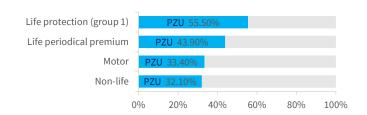
BUSINESS MODEL



MARKET POSITION



MARKET SHARE in Poland (2Q 2021)



FINANCIAL HIGHLIGHTS

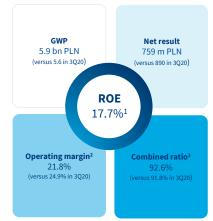
PLN million	2020	3Q 2020	2Q 2021	3Q 2021	
A) PZU GROUP NET OF ALIOR BANK AND BANK PEKAO					
Gross written premiums	23,866	5,600	6,194	5,908	
Net result on investing activity including interest expenses	2 044	484	597	275	
Net insurance claims and benefits paid	(15,580)	(4 061)	(4,144)	(3,894)	
Acquisition expenses	(3,317)	(819)	(825)	(875)	
Administrative expenses	(1,801)	(411)	(442)	(429)	
Operating profit	3,941	935	771	777	
Net profit attributable to equity holders of the parent company	3,106	785	609	582	
B) Impairment attributable to equity holders of the parent company	(1,343)4	-	-	-	
C) BANKS: ALIOR BANK AND BANK PEKAO					
Net profit attributable to equity holders of the parent company	149	105	165	177	
(A+B+C) NET PROFIT ATTRIBUTABLE TO EQUITY HOLDERS OF THE PARENT COMPANY	1,912	890	774	759	
Total assets	378,974	373,481	391,342	396,433	
Equity attributable to the owners of the parent company	18,777	17,889	16,916	17,440	

9.3 09.2020 09.2021 1Q21 2Q21 3Q21

PLN m

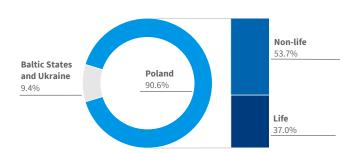
PZU Group's ROE (%)

One of the highest ROE among European insurers



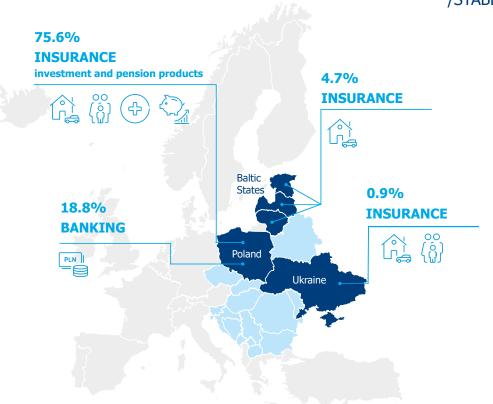
Financial strength rating and credit rating awarded to PZU by S&P

Gross Written Premium structure~(3Q~2021)



Percentage share of business segments in the operating result (adjusted for PZU's shares in banks) the data after 3Q 2021)

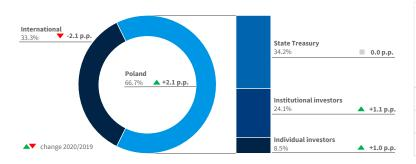




PZU's STOCK

Number of shares	863,523,000	P/E	10.0x	Average trading value per session	PLN 64.3m
Free float (%)	65.81 %	P/BV	1.8x	Average number of trades per session	4,523
Market capitalization	PLN 31.5 bn	D/Y	9%	Average trading volume per session	1,670,878 shares

Shareholder structure (31 December 2020)



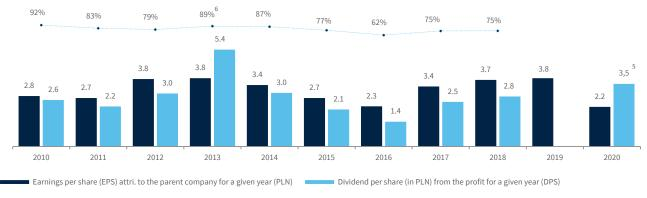
Recommendations statistics (30 September 2021)

RECOMMENDATIONS	A 8	Buy, Outperform
11	3	Neutral, Hold
	▼ 0	Underperform, Reduce
Highest target price		PLN 45.0
Average target price		PLN 39.7
Lowest target price		PLN 37.3

PZU's share performance - min/max share price at session closing



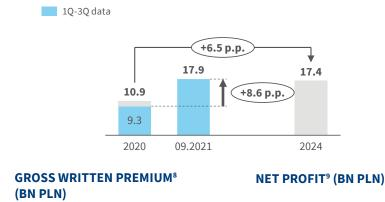
PZU's earnings per share and dividend per share

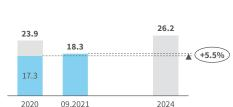


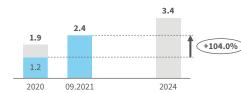
• Ratio of dividend payment for a given year

FINANCIAL MEASURES AND STRATEGY EXECUTION

ROE (%)⁷



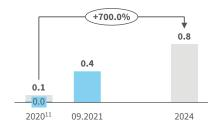








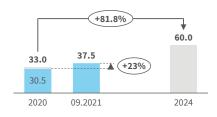




PZU ZDROWIE'S REVENUES (BN PLN)



ASSETS UNDER MANAGEMENT¹² (BN PLN)



ESG INDICATORS

55%

500

70%

scope

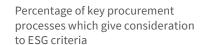
1 and 2

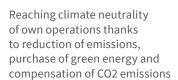
10-15















ANNOTATION:

1) Annualized ratio, attributable to equity holders of the parent company 2) Margin in 3Q20 and 3Q21 for the group and individually continued insurance segment; 3) Non-life insurance in the PZU Group (Poland); 4 Including the impairment loss on goodwill arising from the acquisition of Alior Bank (PLN 746 million) and Bank Pekao (PLN 555 million), the impairment loss on intangibles arising from the acquisition of Alior Bank (i.e. trademark and relations with clients adjusted for the impact of deferred tax and minority interest) in the amount of PLN 42 million; 51 On 26 March 2020, the Polish Financial Supervision Authority (KNF) issued a decision prohibiting the disbursement of dividends in 2020 by insurance companies and banks from their 2019 profits. On 16 December 2020 the Polish Financial Supervision Authority (KNF) issued a decision allowing the disbursement of dividends in an amount equal to 100% of the 2019 profit and 50% of the 2020 profit. On 12 May 2021 the Supervisory Board issued a positive opinion on the Management Board's motion to the OGM for dividend payment of PLN 3.5 per share; ⁶⁾ The payout ratio net of the dividend payout from excess capital (PLN 2 per share); 7) Attributable to the holders of the parent company; 8) Gross written premium of the PZU Group; 9, 10) Net profit attributable to the holders of the parent company; 11) Does not incorporate the impairment losses for intangible assets following from the acquisition of Alior Bank and Bank Pekao; 12) Third party assets under management TFI PZU, Pekao TFI and Alior TFI; 13) Preliminary data - not subject to audit or review by a statutory auditor, calculation according to the current methodology. It does not incorporate the new rules set forth in the Polish FSA's circular to insurance undertakings dated 16 April 2021



CONTACT FOR INVESTORS:

Magdalena Komaracka, CFA, IR Director

Piotr Wiśniewski, IR Manager

PZU SA al. Jana Pawła II 24 00-133 Warsaw

ir@pzu.pl

+48 22 582 22 93

+48 22 582 26 23



mkomaracka@pzu.pl



pwisniewski@pzu.pl

www.pzu.pl/ri